2021 TRUCK CAPS & COVERS

JU

And Post of Concession of Station

RANCH





RANCH

Every Cap and Cover Custom Made for Your Truck







(SHEEL

Jurd

RANCH

Truck Caps: pages 4-10

Tonneau Covers: page 11

Mountain Top Bed Covers: pages 12-13

...



Commercial Truck Caps: pages 14-15 & 17-19



181

LoadMaster Bed Systems: page 16



From Work to Play, Ranch Has Your Truck Covered

Customer Focused - We put our customers above everything else, always.

Quality First - Quality is built into every truck cap and cover from start to finish.

Made in the USA - Ranch products are manufactured with pride in Ottawa, Kansas, and Elkhart, Indiana.

Limited Lifetime Warranty - We back up our products with the best limited lifetime warranty in the industry.

Ranch Truck Caps Feature:

- Tri-Cel Honeycomb Reinforced Roof
- Custom Fit to Your Specific Truck Make and Model
- Secure, Weather Resistant Windows
- Precision Fit Wrap Over Side Rails and Optional Double Rubber Bottom Seal
- High-Quality Paint-to-Match Finish
- 3rd Brake Light Standard
- Optional Roof Rack Systems Available
- SUV-Style Flip Open Rear Access Door with Gas Assist Struts

ICON / PREMIER







ICON CAB-HIGH TRUCK CAP

Gives your truck a great look with clean lines and sleek styling.

- Choice of solid or sliding window
- Frameless all-glass rear door with single handle
- Optional remote keyless entry
- Frameless tip-out side windows with screens
- Carpeted headliner (made from recycled plastic bottles)
- Double rubber bottom seal
- Choice of 12V or battery dome light
- Tinted glass
- High-quality paint-to-match finish
- Attention-getting LED brake light
- Custom-fit rear door skirt to match tailgate
- Thick honeycomb reinforced roof
- Choice of painted trim or trim-less
 edge
- Optional roof rack systems available
- Limited lifetime warranty on paint and structure

PREMIER CAB-HIGH TRUCK CAP

 All the same features of the ICON but with an exterior hinge rear door for older model generation truck



FUSION / FUSION CLASSIC

Shown with optional roof rack system

177



RANCH



FUSION CAB-HIGH TRUCK CAP

Features a sleek, all-glass rear door, single lock, and side slide windows for maximum ventilation.

- Choice of solid or sliding window
- Frameless all-glass rear door with single handle
- Optional remote keyless entry
- Side sliding windows with screens
- Carpeted headliner (made from recycled plastic bottles)
- Double rubber bottom seal
- Choice of 12V or battery dome light
- Tinted glass
- The highest quality Axalta paint
- Attention-getting LED brake light
- Custom fit rear door skirt to match tailgate
- Thick honeycomb reinforced roof
- Choice of painted trim or trim-less
 edge
- Optional roof rack systems available
- Limited lifetime warranty on paint and structure

FUSION CLASSIC CAB-HIGH TRUCK CAP

 All the same features of the FUSION but with an exterior hinge rear door for older model generation truck

SIERRA / SIERRA XTRA

RANCH

SIERRA

58

43.44

SIERRA XTRA

Shown with optional roof rack system and optional windoor with slider

SIERRA XTRA CAB-HIGH TRUCK CAP

A great-looking, custom-fit, cab-high truck cap with a little more.

- Oversized sliding side windows
 with screens
- Carpeted headliner (made from recycled plastic bottles)
- Double rubber bottom seal
- LED lighting (12V or battery)
- Heavy-duty aluminum frame rear
 door and double T-handles
- Rear doorframe rain channel
- Tinted glass
- High-quality paint-to-match finish
- Attention-getting LED brake light
- Custom fit rear door skirt to match tailgate
- Thick honeycomb reinforced roof
- Custom fit and finish
- Choice of painted trim or trimless
 edge
- Optional roof rack systems available
- Limited lifetime warranty on paint and structure

SIERRA CAB-HIGH TRUCK CAP

A quality custom-fit truck cap with as much function as good looks.

 All the same features of the Sierra Xtra but without the carpeted headliner, bulb seal or dome light



ECHO

ECHO

ECHO CAB-HIGH **TRUCK CAP**

For the budget-minded consumer that doesn't want to compromise on Ranch's legacy of quality, stylish truck caps.

• 1 year warranty

- Front window option only -No other options available • Sliding side windows • Double lock rear door

- Roof rack systems available

SKYLINE

RANDA

(FING

RANCH

0

SKYLINE MID-RISE ROOF TRUCK CAP

Provides extra headroom with aerodynamic styling.

- Choice of solid or sliding window
- Dual locking T-Handles on rear door
- Choice of 12V or battery dome light
- Oversized side sliding windows
- Tinted glass
- High-quality paint-to-match finish
 Attention-getting LED brake light
- · Custom fit rear door skirt to match tailgate
- Thick honeycomb reinforced roof
- Choice of painted trim or trim-less edge
- Limited lifetime warranty on paint and structure





XD HIGH-RISE ROOF TRUCK CAP

Largest high-rise cap and rear door with more cubic feet for your gear.

- Choice of solid or sliding window
- Dual locking T-Handles on rear door
- Choice of 12V or battery dome light
- Oversized side sliding windows
- Tinted glass
- High-quality paint-to-match finish
 Attention-getting LED brake light
- Custom fit rear door skirt to match tailgate
- Thick honeycomb reinforced roof
- Choice of painted trim or trim-less edge
- Limited lifetime warranty on paint and structure

Personalize Your RANCH Cap with a Great Selection of Options Available on Most Models



Optional cap tilt down Hinged Front Window allows access to wash back window of truck



Optional side Windoor provides added access to cap interior



Optional side Windoor with Slider provides ventilation without opening the entire window



Optional Pet Screen allows fresh air ventilation and keeps pets inside



Light up the interior of your cap with optional LED Strip Lights



Optional Switch for Auto On/Off Lighting



Optional Keyless Remote System unlocks cap rear door with your truck's remote key



Optional Painted Rear Door Extender to match truck and cap color



Optional Roof Rack Systems for extra carrying capacity



LEGACY / SPORTWRAP

1000

AJNE A

SILVERNOC

SPORTWRAP

TONNEAU COVER Custom design and styling.

LEGACY

- 1,200 lb tested rotary latches
- High-quality paint-to-match finish
- Black powder coated hardware
- Exterior style line

LEGACY

- EZ push logo lock
- Front piano hinge
- Interior pull strap
- Lift assist arms
- No-drill Installation
- Tri-cel honeycomb reinforced roof
- Trimless skirted edges
- Wrap over side and rear edges
- Limited lifetime warranty on paint and structure

SPORTWRAP TONNEAU COVER

Sleek low profile.

- 1,200 lb tested rotary latches
- High-quality paint-to-match finish
- Black powder coated hardware
- Low profile smooth top
- EZ push logo lock
- Front piano hinge
- Interior pull strap
- Lift assist arms
- No-drill Installation
- Tri-cel honeycomb reinforced roof
- Trimless skirted edges
- Wrap over side and rear edges
- Limited lifetime warranty on paint and structure

MOUNTAIN TOP[®]

EVO ROLL COVER

COMPACT CANISTER

The Mountain Top Evo features the smallest canister on the market, measuring just 8.28 inches in height by 9.93 inches in width.

ACCESSORY TRACK

Mountain Top retractable covers have built-in accessory tracks standard, compatible with racks from Rhino-Rack^{\odot}, Yakima^{\odot}, and Thule^{\odot}.

WATER DRAINAGE

The Six-Point water management system means the Mountain Top Evo can drain up to 10 gallons of water per minute.

SUPERIOR STRENGTH

With an over-400 lb weight capacity on top of the cover, the Mountain Top Evo can handle all your real world situations.

SLEEK INFINITY DESIGN

The Mountain Top Evo features a modern infinity edge top of bed rail design that improves water flow and gives you increased load capacity inside your truck bed.

RIGOROUS TESTING

Our tops go through rigorous testing in order to ensure that our products provide the highest quality and reliability as possible.



Built to protect your gear from the toughest environments, the Mountain Top Evo Retractable Cover sets the industry standard in design, quality, and functionality.

THE ULTIMATE RUGGED ALUMINUM RETRACTABLE COVER

+1(800)983-2787 • mountaintopusa.com



The New Standard in Commercial Grade Caps

Shown with optional roof rack system

Mar 1

Shown with optional LoadMaster Cargo Management System

Standard aluminum framed half rear door with folding T-handle

Data

9

Side doors fit flush, seal out weather





Glass

Shown with optional roof rack system

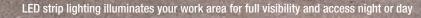


The WORKFORCE line combines the best in commercial-grade features and durability to the sleek, form fitting style of a fiberglass cover. With a wide range of productivity and security options along with smooth, easy-to-graphic design, our WORKFORCE line will get the job done for your business.

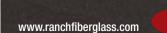
- Fiberglass, reinforced side access doors with folding T-handles
- Aluminum framed panel rear half door with folding T-handle
- Optional galvanized steel toolboxes
 with divider packages
- 250 lb. weight capacity
- 600 lb. weight capacity heavy duty option
- High-quality paint-to-match finish
- Multiple 12-volt lighting options



3 point locking side doors, shown with galvanized steel tool boxes



WORK





LOADMASTER CARGO MANAGEMENT

LoadMaster[™] Bed Systems offer a unique collection of fully engineered cargo management solutions that provide easy access to your cargo.

With multiple designs for recreational and commercial applications, LoadMaster[™] Bed Systems make your pickup truck more efficient and versatile with a variety of sliding storage solutions.



SD STANDARD DUTY:

- Exterior grade wood deck covered in rugged all-weather material
- Steel laser cut side rails and front bulkhead
- Powder-coated steel frame & tracks
- Rugged commercial grade design
- Dual latching system with five locking locations
- 1,000-pound weight capacity with drill installation
- 800-pound weight capacity with exclusive LoadMaster no-drill installation
- Allows for up to 75% extension
- 5-Year Limited Warranty

16

HD HEAVY DUTY:

- Steel diamond tread deck coated in rugged spray-on bed liner material
- All-steel tube construction
- Reinforced track system
- 3.5-inch steel tube side rails & front bulkhead
- · Dual latching system
- 1,200-pound weight capacity with drill installation
- 800-pound weight capacity with exclusive LoadMaster no-drill installation
- Allows for up to 75% extension
- 5-Year Limited Warranty



CP COMPOSITE:

- Composite deck coated with easy-to-clean rugged spray-on bed liner material
- 1,000-pound weight capacity with drill installation
- 800-pound weight capacity with exclusive LoadMaster no-drill installation
- 20% lighter than Standard Duty Bed System
- Solid one-piece tray that features side rails
- Dual latching system
- Allows for up to 75% extension
- 5-Year Limited Warranty





of the cap Folding T-Handle with 3-point lock Strattec OEM automotive grade lock cylinders Heavy-duty mounting rail Heavy-duty TIG welded aluminum

workload.

Heavy-duty TIG welded aluminum
frame

PRO SERIES COMMERCIAL

 Heavy duty .040 gauge aluminum skin on the sides, front and back

All the features to handle your

ALUMINUM CAP

- Gas-operated door props
- Marine-grade quality chrome hinges on all full rear doors
- Sealed LED brake light
- Black trim
- Front and side slant to match your truck cab
- Protective inner liner on side doors and full rear doors

Choose from a variety of options to easily spec out the ProSeries cap you need for your business. See pages 18 and 19.



Full visibility and optimized ergonomics

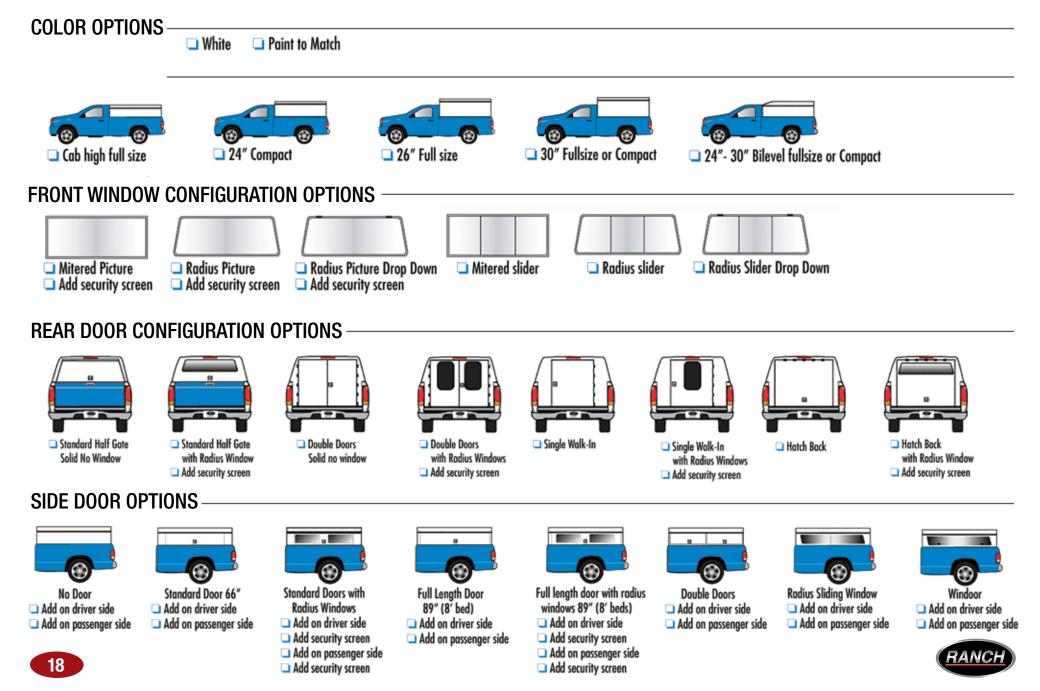


Mutiple toolbox options available

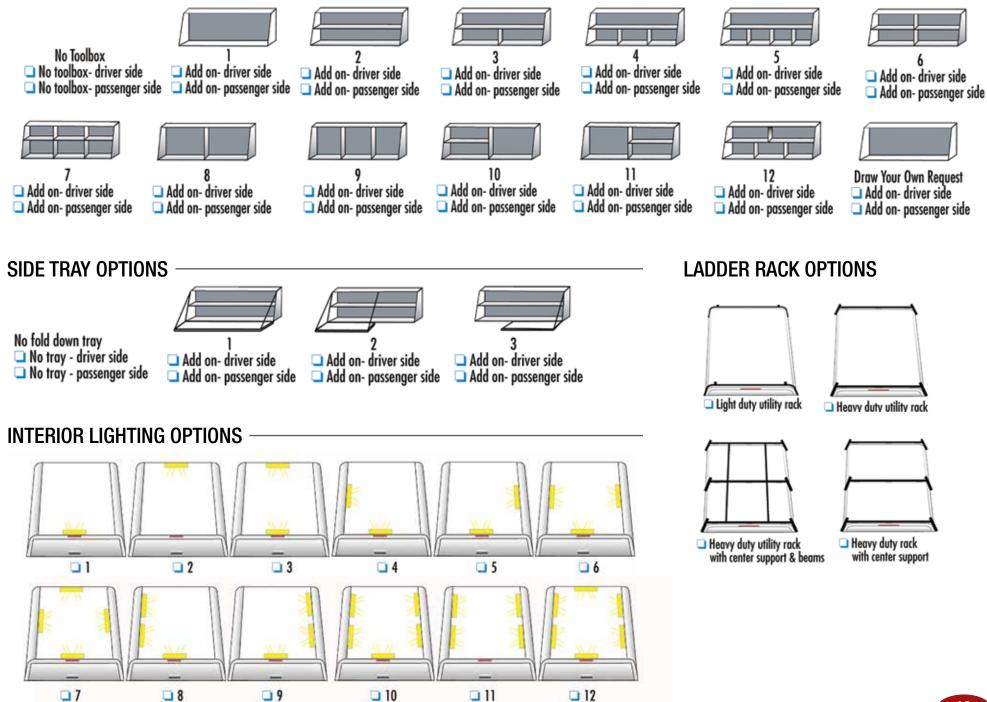


SPEC YOUR OWN

Choose from these options to easily spec out the ProSeries cap you need for your business.



TOOLBOX OPTIONS



Ranch Fiberglass Warranty

These warranty policies apply to truck caps, covers, and commercial caps made by Ranch Fiberglass. For your warranty to be valid, you must register your purchase with our records center. The Ranch Fiberglass Limited Lifetime Warranty applies to structure and paint for the original owner of the original vehicle. The 1 Year Warranty covers all mechanical components. Full text of our extensive coverage warranty is on our website.



Ranch Fiberglass 801 E North Street • Ottawa, KS 66067 • 800.983.2787 28564 Holiday Place • Elkhart, IN 46514 • 800.776.2340 www.ranchfiberglass.com

YOUR AUTHORIZED BANCH DEALER



Ranch Fiberglass is a brand of LTA Manufacturing LLC, which is part of the DeBruce Company, a private investment firm managing a diverse portfolio of private equity and other asset class investments across a wide range of industries, including biotech, energy, manufacturing, technology and real estate.

Supported by DeBruce Companies and established in 1988, The DeBruce Foundation gives back to the greater Kansas City region and beyond. Over the past three decades, The DeBruce Foundation has invested in various non-profits to improve the lives of others and strengthen our community.



©2021 Ranch Fiberglass • Printed in USA Reorder Catalog No: RANCH-TCLM 1/21